

K-LiTE Power Line

A LED Power Line solution with improved lighting effect, maintenance free and sleek linear design for creative interior lighting.

Product Description

- Luminaire made of extruded anodised aluminium for better thermal management.
- High efficiency translucent Polycarbonate diffuser for glare free, uniform light distribution.
- · High PF constant current LED driver.
- The Luminaire Integrated with 40W LED.
- Designed for mounting on ceiling with stainless steel suspension kit (1 meter)
- · Cable entries for through-wiring of mains supply cable.
- CRI (Ra): ≥80
- Suitable for operation on 240V, 50Hz single phase ac supply.
- Ordering guide: KL-1589-CCT (Colour Temperature)
- · Available CCT: 3000K, 4000K, 5700K.




Product Benefits

- · Compact and sleek integral design.
- · Visual comfort with maximum energy saving.
- · Quick & simple installation.
- Sturdy construction in order to maintain performance of the luminaire and to reduce maintenance costs.

Area of Application

Indoor general purpose lighting, Retail Sector, Residential, Super Markets, Shopping Malls, Storage, Warehouse, Commercial, School & Institution, Offices, Parking lots, Subway.



K-LiTE Power Line



Technical Specifications

General

: 1589 : 40W LED ID Product Wattage Driver Integrated : Constant Current Input Voltage : 230-240Vac Frequency : 50-60Hz Operating Voltage
Operating Temperature : 198-264Vac

Physical

Body : Extruded Aluminium Diffuser : Polycarbonate Mounting : Ceiling Surface / Pendant

: Anodised Aluminium

Finish

Light Source

Light Source LED Lumens : LUMILEDS : 6000 lm CRI (Ra) : >80

: 3000K / 4000K / 5700K LED Colour Temperature

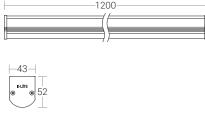
Driver

Power Supply Power Factor : Integral : >0.95 :<10% Surge Protection :3KV Efficiency :>80%

Optical Performance

Luminouse flux :>4000 lm Beam Angle : 110° (Fixed)



















:-15°~+50°C



Accessory








Suspension Kit - Optional

Installation Guidelines

- Ensure stable input voltage 230-240V
- Please ensure that the wires are connected to the right polarity [Phase, Neutral & Earth] and the luminaire must be earthed properly.
- Must prevent any possibility of high voltage / transients (caused by loose neutral, high inrush current & unstable power supply from power grid / Generator / Inverter etc), which can lead to failure of products.
- Provide separate lighting loads for LED products with suitable MCB rating.
- Please ensure that mounting bracket should not harm the wire gland.
- To ensure proper installation, kindly translate / communicate the installation instructions to a qualified electrician in their respective local language.



K-LiTE

K-LITE INDUSTRIES

India's Lighting Company

D-10, Ambattur Industrial Estate, Chennai - 600 058.

T: 26257710, 48581950. F: 26257866

M: 95000 79797, 95000 85511 E: info@klite.in

W: www.klite.in

Unit II 23B, SIDCO Industrial Estate, Chennai - 600 098.

Plot No.E29, E30, Industrial Area, Phase-II, Mandideep Tehsil, Goharganj District-462046. Raisen (MP).

London

Ridgeland House, 1st Floor, 15 Carfax, Horsham, West Sussex, RH12 1DY.

Unit III 179 & 180, SIDCO Industrial Estate, Chennai - 600 098.

Unit V Experience Centre G8, Ambattur Industrial Estate, Chennai - 600 058.

Experience Centre - Delhi NCR L-14/10, DLF City, Phase - II, Gurgaon - 122002, Haryana.