K-LiTE

Innovative Design options to provide Visual integration with the environment. High Brightness, LED Light source do not pose any environment risks. Designed for highest efficiency in terms of more lumens at reduced wattages contributing to a Greener World. Long life span with very low maintenance.

Product Description

- Luminaire body made of extruded aluminium (grade 6063) and non corrosive SS fasteners.
- Polycarbonate optical lens.
- Suitable for mounting on 88.9mm OD Pipe / 91mm square Pipe.
- Extruded aluminium mounting pipe for easy installation onto the pole.
- Cable entries for through-wiring of mains supply cable.
- Integral constant current power supply
- CRI (Ra) : ≥80
- Suitable for operation on 240V, 50Hz single phase ac supply.
- Ordering guide : KL-4421-CCT (Colour Temperature)
- Available CCT : 3000K, 4000K, 5700K



Product Benefits

- High luminous efficiency at reduced wattage.
- Functionally versatile, strong and stable.
- Corrosion resistant and Maintenance free.
- Quick installation and low assembly costs.
- Sustainable LED technology offers durability and optimal light output with low power consumption.

Areas of Application

Street Lighting, Roads and highways, Private driveways, Residential area lighting, Courtyards, Public area lighting like parks & Squares.

Available Finish

Pure polyester powder coated

- Graphite grey
- Anthracite grey
- Jet black




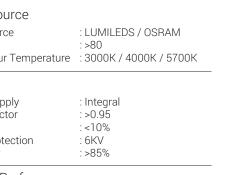
K-LITE




Technical Specifications

General ID System Wattage Driver Integral Input Voltage Frequency	: 4421 / 4422 : 50W / 60W LED : Constant Current : 230-240Vac : 50-60 Hz : 100-277Vac : -15°C~+50°C	Light Source Light Source : LUMIL CRI (Ra) :>80 LED Colour Temperature : 3000K Driver	
Operating Voltage Operating Temperature		Power Supply Power Factor	: Integral : >0.95
Physical ^{Body}	: Extruded Aluminum : Clear Polycarbonate Optical Lens : Suitable for mounting on 91mm Square pipe, 88.9mm OD pipe	THD Surge Protection Efficiency	: <10% : 6KV : >85%
Diffuser Mounting		Optical Performance Light Distribution	: Type III
Finish	: Powder Coated Graphite Grey / Jet Black Anthracite Grey		







Note : It is our constant endeavor to upgrade the performance of our products. For the latest technical information, IES files and product updates please refer to the website at www.klite.in

K-LiTE

Innovative Design options to provide Visual integration with the environment. High Brightness, LED Light source do not pose any environment risks. Designed for highest efficiency in terms of more lumens at reduced wattages contributing to a Greener World. Long life span with very low maintenance.

Product Description

- Luminaire body made of extruded aluminium (grade 6063) and non corrosive SS fasteners.
- Clear polycarbonate optical lens.
- Suitable for mounting on 88.9mm OD pipe / 91mm square pipe.
- Extruded aluminium mounting pipe for easy installation onto the pole.
- Cable entries for through-wiring of mains supply cable.
- Integral constant current power supply
- CRI (Ra) : ≥80
- Suitable for operation on 240V, 50Hz single phase ac supply.
- Ordering guide : KL-4423-CCT (Colour Temperature)
- Available CCT : 3000K, 4000K, 5700K



Product Benefits

- High luminous efficiency at reduced wattage.
- Functionally versatile, strong and stable.
- Corrosion resistant and Maintenance free.
- Quick installation and low assembly costs.
- Sustainable LED technology offers durability and optimal light output with low power consumption.

Areas of Application

Street Lighting, Roads and highways, Private driveways, Residential area lighting, Courtyards, Public area lighting like parks & Squares.

Available Finish

Pure polyester powder coated

- Graphite grey
- Anthracite grey
- Jet black



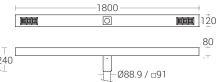
K-Lite

Dual Mega Polar





reonnou opeon	loutions			
General		Light Source		
ID System Wattage Driver Integral Input Voltage	: 4423 / 4424 : 100W / 120W LED : Constant Current : 230-240Vac	Light Source CRI (Ra) LED Colour Temperature	: LUMILEDS / OSRAM : >80 : 3000K / 4000K / 5700K	⊤ 24 .⊥
Frequency Operating Voltage Operating Temperature	: 50-60 Hz : 100-277Vac : -15°C~+50°C	Driver Power Supply Power Factor	: Integral : >0.95	
Physical		THD Surge Distantion	: <10%	
Body Diffuser	: Extruded Aluminum : Clear Polycarbonate	Surge Protection Efficiency	: 6KV : >85%	
Mounting	Optical Lens : Suitable for mounting on 91mm Square pipe, 88.9mm OD pipe	Optical Performance Light Distribution	: : Type III	
Finish	Graphite Grey / Jet Black Anthracite Grey			
	5 IK09 S0000h SDCM 100-277V			-



Note : It is our constant endeavor to upgrade the performance of our products. For the latest technical information, IES files and product updates please refer to the website at www.klite.in