K-LiTE Navya

"Navya" pathway luminaire, is an innovative design options to provide visual integration with the environment. Aesthetically designed sturdy construction ensures a long life against all weather condition, maintaining initial performances through the lifetime of the installation. Product offered asymmetrical light distribution.

Product Description

- Luminaire body made of extruded aluminium alloy (grade 6063) with die cast aluminium components and non corrosive SS fasteners.
- · Polycarbonate optical lens.
- · Luminaire integrated with 48W LED.
- Suitable for mounting on 76mm / 88.9mm OD pipe, 72mm / 91mm square pipe.
- Extruded aluminium mounting pipe for easy installation onto the pole.
- · Cable entries for through-wiring of mains supply cable.
- Integral constant current power supply
- CRI (Ra):>80
- Prewired with LED driver and suitable for operating on 240V, 50Hz single phase ac supply.
- · Ordering guide: KL-4442-CCT (Colour Temperature)
- Available CCT: 3000K, 4000K, 5700K



Product Benefits

- · High luminous efficiency at reduced wattage.
- · Elegance, Functionality.
- Environmental friendly, moisture proof, insect free.
- · Low maintenance cost.
- Sustainable LED technology offers durability and optimal light output with low power consumption.


Area of Application

Illuminating parks, Gardens, Private driveways, Commercial complex, Pathways in Residential buildings & office complex.

Available Finish

Pure polyester powder coated

- · Graphite grey
- Anthracite grey
- Jet black



K-LiTE Navya





Technical Specifications

General

ID : 4442 System Wattage : 48W

Driver Integral : Constant Current : 230-240Vac Input Voltage Frequency : 50-60 Hz Operating Voltage : 100-300Vac Operating Temperature :-15°C~+50°C

Physical

Body : Extruded Aluminum Diffuser : Polycarbonate Optical Lens : Suitable for mounting on Mounting

Ø76 / Ø88.9 / \Box 72 / \Box 91

Finish : Powder Coated

Graphite Grey / Jet Black

Anthracite Grey

Light Source

Light Source : NICHIA CŘI (Ra) : >80

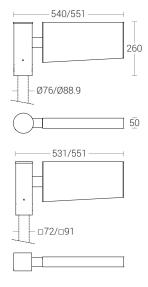
LED Colour Temperature : 3000K / 4000K / 5700K

Driver

Power Supply : Integral Power Factor :>0.95 : <10% THD Surge Protection 6KV Efficiency : >88%

Optical Performance

Light Distribution : Type III Medium

















K-LiTE Dual Navya

"Dual Navya" pathway luminaire, is an innovative design options to provide visual integration with the environment. Aesthetically designed sturdy construction ensures a long life against all weather condition, maintaining initial performances through the lifetime of the installation. Product offered asymmetrical light distribution.

Product Description

- Luminaire body made of extruded aluminium alloy (grade 6063) with die cast aluminium components and non corrosive SS fasteners.
- · Polycarbonate optical lens.
- · Luminaire integrated with 96W LED.
- Suitable for mounting on 76mm / 88.9mm OD pipe, 72mm / 91mm square pipe.
- Extruded aluminium mounting pipe for easy installation onto the pole.
- · Cable entries for through-wiring of mains supply cable.
- · Integral constant current power supply
- CRI (Ra): >80
- Prewired with LED driver and suitable for operating on 240V, 50Hz single phase ac supply.
- · Ordering guide: KL-4443-CCT (Colour Temperature)
- Available CCT: 3000K, 4000K, 5700K

















Product Benefits

- · High luminous efficiency at reduced wattage.
- · Elegance, Functionality.
- Environmental friendly, moisture proof, insect free.
- · Low maintenance cost.
- Sustainable LED technology offers durability and optimal light output with low power consumption.


Area of Application

Illuminating parks, Gardens, Private driveways, Commercial complex, Pathways in Residential buildings & office complex.

Available Finish


Pure polyester powder coated

- · Graphite grey
- Anthracite grey
- Jet black



K-LiTE Dual Navya





Technical Specifications

General

ID : 4443 System Wattage : 96W

Driver Integral : Constant Current : 230-240Vac Input Voltage Frequency : 50-60 Hz Operating Voltage : 100-300Vac Operating Temperature :-15°C~+50°C

Physical

Body : Extruded Aluminum Diffuser : Polycarbonate Optical Lens : Suitable for mounting on Mounting

Ø76 / Ø88.9 / \Box 72 / \Box 91

Finish : Powder Coated

Graphite Grey / Jet Black

Anthracite Grey

Light Source

Light Source : NICHIA CŘI (Ra) : >80

LED Colour Temperature : 3000K / 4000K / 5700K

Driver

Power Supply : Integral Power Factor :>0.95 THD : <10% Surge Protection : 6KV Efficiency : >88%

Optical Performance

Light Distribution : Type III Medium

