Flat Mini Lighting Pole



Flat Mini Pole is a contemporary design which suits the clean aesthetics with appeal simplicity and elegance.

Features:

- Flat Mini pole is designed for garden lighting, suitable for various pole top luminaires.
- This architecturally designed pole is structurally sound, engineered to withstand adverse conditions.
- Pole section welded to base plate by certified welders using high end MIG welding processes.
- · Built-in control box with service door including lock and safety chain.
- The control gear tray is prewired with MCB, terminal connectors for loop-in loop-out arrangement.

Fixture Options









$((\bigcirc))$



ID	Pole Dia	Н	Mounting
KP-6002	Ø50	915	Fig. I
KP-6003	Ø50	1220	Fig.2
KP-6011	Ø50	1830	Fig.2

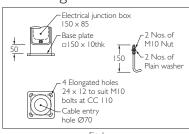
Plan view are indicative

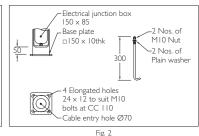
Finish: Coated with epoxy zinc phosphate primer and finished using environmentally stable polyurethane based paint.

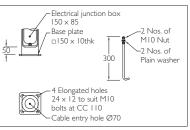
Applications: Various luminaire options make it suitable to light parks, junctions and lawns.

Installation: Surface mounted with base plate and fitted on a pre formed foundation.

Mounting Details









Note: All dimensions are in mm